
# Walled garden 2021 July - December



Loadsa pallets, Barry



# **JULY**



Bruce working in the veg plots

Jane, Louise and Rob, clearing ground and making fires!



Pete, Jane, Alan and Lesley clearing the outer wall of Lodge 1



Mystery ironwork in slip woods



Old compost bins, they look tatty but it all got used!





Pete at work



Where are the chippings?



Louise and Janice helping establish a native hedgerow





Ralph and Russ' clearance around damaged south wall



Harvesting broad beans, they really are tasty, Louise



It's all too much for Rob





### Ruth finds more treasures!



Elizabeth tidying the tour path through the slip woods



Welcome break under the old cedar tree





Cut-flower beds starting to bloom



John, meticulously clearing the soil for the west wall borders



Chris, Janice and Louise working in the office flowerbeds







The table at tea-break



Rob and Robert, tackling the 'art installation'

Stoke-hole for central wall heating system, under repair

## **AUGUST**



Chris, Louise and Pat working on the native hedgerow



Ooh, a new digger for the tractor!



Polytunnel produce





### Mowing and clearing south wall border



Alan , giving a final acid wash to the repaired west wall door

Polytunnel in full flow





Harvesting runner beans



Who planted this giant?





Ali, our 'resident' artist at work

### Turning the newly-cut hay



Constructing the new seat for the small tree



Sometimes it goes wrong! Blighted outside-tomatoes in the cucumber frame





David and Alan working on the central wall

Dead-hedge extension underway



Russ and Ralph working on south wall



No room on the new seat!







High summer







The Dead-hedge gang



'morning campers



Pete, entertaining the troops



Err... are these the right way 'round?



# September



Clearing west wall borders



Produce for sale





Volunteers helping with 'woodland adventure' area



Checking guttering and roof on old sheds



Ian building the pond feature



Pete and Alan 'long-term testing' the new seat





Dead-hedge and cleared south wall



The 'Wood yard'



Andy clearing around Victorian water valve



Squash bed ready for harvest



Starting to clear north slips for native hedging



Weeding apple tree 'avenue'



Cucumber frame with late winter crops

# October



Lodge 1: planting and clearing









Gardening is good for you!



Pumpkin ready?

You can't beat fresh raspberries



Workshop's never been so tidy!



Alan finishing Victorian water valve.



Clearing around north entrance



Clearing more of the north slips



Classy kitchen furniture!

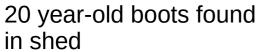


North wall bothies need looking after!




More produce for sale



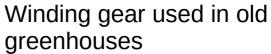




What a cabbage! (the green thing, not the old bloke)



Jane Bond: 007 (oh, oh dear)





## November



Two pictures, 100 years apart.





Preparing veg beds for next year.









Bonfire night





More growing beds for next year.



Repairing and protecting central wall

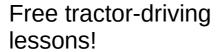


Clearing north slip gardens





New plants and native trees for planting





More of old conservatory uncovered





Preparing ground for new native tree saplings



Cleared another storage shed



It's a long job removing these tree stumps



More tours after relaxing of Covid rules



Original path to gardener's cottage uncovered



Original door into the (now demolished) boiler house



Planting native trees in East slip garden



Autumn job – collecting leaves for leafmould



Mysterious pipework going under the North wall



Still at it!



Moyra checking cards and photographs for sale



Centre wall fire-hole restored



## December



North slips now clear





Ivy frames planted up (Ivy provides vital lateseason food supply for bees)





It will look like Santa – honest!





Replacing capstones on damaged East wall

Preparing no-dig plots for next year





Starting work on pond area



Festive treats!



Basic protection for the old bothies



Preparing ground for next year





See you next year





Paul Taylor, the guy who has produced the vast majority of these pictures